

Your safety is our focus

Safety related special products Pilot air control valve with spring return spool

SY-X310 Series

Pilot air control valve with spring return spool

SY-X310 Series

▶ We focus on machinery safety as a key part of our product development strategy. We have just developed a new version of our SY valve that will help you to satisfy your machine

Main Features

▶ A pilot air control valve with spring return – The concept The SY-X310 version controls the pilot air of manifold zones. The safe position is the spring-actuated position.

safety system requirements.

▶ Validated according to ISO 13849-2

This product is capable of meeting the relevant basic and well-tried safety principles.

Please request our validation document for the details.

▶ SISTEMA library is available

SY safety valves data are integrated into SISTEMA free software tool.

Download it from our website and be ready to build your safety function.

▶ Still an option of our SY, the all-purpose valve
Benefit from the high versatility this series gives you and create your own configuration, tailored to your needs.



Applications

Controlling the Pilot air of valve manifold. Thus, it is required to equip the manifold with external pilot air valve. For achieving a diagnostic coverage, SMC recommends to use a suitable pressure detection switch:

- SY5000: F08-2000-M12-M

- SY7000: F08-7000-M12-M

 (ϵ)

How to Order

Base mounted SY5100
$$\square$$
 - \square NZ1 - \square - X310 Top ported SY5130 \square - \square NZ1 - \square - \square - X310 \square 2 \square 3 \square \square

① Coil type

_	Standard
T	With power saving circuit

② Rated voltage

0	
5	24 VDC
6	12 VDC

3 A, B port size

01	1/8"
C4	One touch fittings for Ø 4 tube
C6	One touch fittings for Ø 6 tube
C8	One touch fittings for Ø 8 tube

4 Thread type (applies to 1/8" port only)


_		
_	Rc	
F	G	
N	NPT	-
Т	NPTI	F

⑤ Type of mounting screw

Nil	Round head combination screw
K	Round head combination screw (retained)
Н	Hex socket head cap screw (retained)

Selected Part Numbers

Part number	Max. flow rate cfm (I/min)	Operating pressure range psi (MPa)
SY5100T-5NZ1-X310	36.8 (1042)	22 to 101 (0.15 - 0.7)



Plug-in Sub-plate

Part number	Valve series	Max. flow rate cfm (I/min)	Operating pressure range psi (MPa)		
SY50M-2-14SA-C0	SY 5000	36.8 (1042)	22 to 101 (0.15 - 0.7)		
SY70M-2-19DA-C0	SY 7000	56.2 (1590)	22 to 101 (0.15 - 0.7)		

Note) Requires external pilot end block for pilot exhaust


® Pressure Detection for SY310

Part number	Valve series
F08-2000-M12-M	SY 5000
F08-7000-M12-M	SY 7000

© Port Plug for Sub-plates

Part number	Valve series
VVQ1000-58A	SY 5000
VVQ2000-58A	SY 7000

Note) See SY catalog for additional fitting options



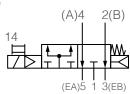


Valve Specifications

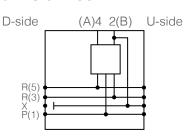
Valve	type	5 port solenoid valve		
Valve type		Rubber seal		
Type of actuation		2-position single/spring and air return type		
Fluid		Air		
Operating pressure range		22 to 101 psi (0.15 to 0.7MPa)		
Ambient and fluid temperature		14 to 122°F (-10 to 50°C)		
Manual override		Non-locking push type		
Min. operating frequency (Hz)		1 cycle every 30 days		
Max. operating frequency (Hz)		5		
Response time		31 ms or less @ 72 psi (0.5 MPa)		
Lubrication		Not required		
Mounting orientation		Unrestricted		
Impact/Vibration resistance (m/s²)		150/30		
Enclosure		IEC529 standard IP67		
Filtration		5 µm filtration or similar		
Coil rated voltage (DC)		24 V		
		24 VDC: -7 to 10%		
Allowable voltage fluctuation (V)	Standard	12 VDC: -4 to 10%		
Allowable voltage fluctuation (v)	With never poving sirevit	24 VDC: -8 to 10%		
	With power saving circuit	12 VDC: -6 to 10%		
D	Standard	0.4		
Power consumption (W)	With power saving circuit	0.1 (inrush 0.35, holding 0.1)		
Surge voltage suppressor		Diode (varistor for non-polar type)		
Indicator light		LED		

Symbols





Manifold Block



Pilot air control valve with spring return spool

SY-X310 Series



Manifold Flow characteristics 1)

Plug-in metal base

Series	Piping option	Port size		Valve flow-rate characteristics					
		1, 5, 3 (P, EA, EB)	4, 2 (A, B)	1→4/2 (P→A/B)			4/2→5/3 (A/B→E)		
				C [dm³/(s·bar)]	b	Q [l/min] (ANR) ²⁾	C [dm³/(s·bar)]	b	Q [I/min] (ANR) ²⁾
SY5000	Side ported	1/4	C8	2.6	0.28	653	2.6	0.14	603
	Bottom ported	1/4	C8	2.7	0.35	709	2.8	0.20	671

Resin base

Series	Piping option	Port	size	Valve flow-rate characteristics					
		1, 5, 3	4, 2	1→4/2 (P→A/B)			4/2→5/3 (A/B→E)		
		(P, EA, EB)	(A, B)	C [dm³/(s·bar)]	b	Q [l/min] (ANR) ²⁾	C [dm³/(s·bar)]	b	Q [I/min] (ANR) ²⁾
SY5000	Side ported	C10	C8	3.3	0.30	839	3.6	0.17	848
515000	Bottom ported	C10	C8	3.3	0.29	834	4.2	0.26	1042

¹⁾ The value is for manifold base with 5 stations and individually operated 2-position type.

Dimensions

Dimensions are the same as the standard product.





5 port solenoid valve with spring return spool SY-X350 Series







5 port solenoid valve with detent SY-X25 Series

²⁾ These values have been calculated according to ISO 6358 and indicate the flow rate under standard conditions with an inlet pressure of 87 psi (0.6 MPa) (relative pressure) and a pressure drop of 14.5 psi (0.1 MPa).

³⁾ These values are applicable to rubber seal type valves.

Global Manufacturing, Distribution and Service Network

Worldwide Subsidiaries

EUROPE

AUSTRIA

SMC Pneumatik GmbH (Austria)

BELGIUM

SMC Pneumatics N.V./S.A.

BULGARIA

SMC Industrial Automation Bulgaria EOOD

CROATIA

SMC Industrijska Automatika d.o.o.

CZECH REPUBLIC

SMC Industrial Automation CZ s.r.o.

DENMARK

SMC Pneumatik A/S

ESTONIA

SMC Pneumatics Estonia

FINLAND

SMC Pneumatics Finland OY

FRANCE

SMC Pneumatique S.A.

GERMANY

SMC Pneumatik GmbH

GREECE SMC Hellas EPE

HUNGARY

SMC Hungary Ipari Automatizálási Kft.

IRELAND

SMC Pneumatics (Ireland) Ltd.

ITALY

SMC Italia S.p.A.

KAZAKHSTAN

LLP "SMC Kazakhstan"

LATVIA

SMC Pneumatics Latvia SIA

LITHUANIA

UAB "SMC Pneumatics"

NETHERLANDS SMC Pneumatics B.V.

NORWAY

SMC Pneumatics Norway AS

POLAND

SMC Industrial Automation Polska Sp. z o.o.

ROMANIA

SMC Romania S.r.I.

RUSSIA

SMC Pneumatik LLC.

SLOVAKIA

SMC Priemyselná Automatizácia, Spol s.r.o.

SLOVENIA

SMC Industrijska Avtomatika d.o.o.

SPAIN / PORTUGAL

SMC España, S.A.

SWEDEN

SMC Pneumatics Sweden AB

SWITZERLAND

SMC Pneumatik AG

TURKEY

SMC Pnömatik Sanayi Ticaret ve Servis A.Ş.

SMC Pneumatics (U.K.) Ltd.

ASIA / OCEANIA

AUSTRALIA SMC Pneumatics (Australia) Pty. Ltd.

CHINA

SMC (China) Co., Ltd.

SMC Pneumatics (Guangzhou) Ltd.

HONG KONG

SMC Pneumatics (Hong kong) Ltd.

INDIA

SMC Pneumatics (India) Pvt. Ltd.

INDONESIA

PT. SMC Pneumatics Indonesia

JAPAN

SMC Corporation

MALAYSIA

SMC Pneumatics (S.E.A.) Sdn. Bhd.

NEW ZEALAND

SMC Pneumatics (N.Z.) Ltd.

PHILIPPINES

Shoketsu SMC Corporation

SINGAPORE

SMC Pneumatics (S.E.A.) Pte. Ltd.

SOUTH KOREA

SMC Pneumatics Korea Co., Ltd.

TAIWAN

SMC Pneumatics (Taiwan) Co., Ltd.

THAILAND

SMC (Thailand) Ltd.

UNITED ARAB EMIRATES SMC Pneumatics Middle East FZE VIETNAM

SMC Pneumatics (VN) Co., Ltd

SOUTH AFRICA

SMC Pneumatics (South Africa) Pty Ltd

NORTH, CENTRAL & **SOUTH AMERICA**

ARGENTINA

SMC Argentina S.A.

BOLIVIA

SMC Pneumatics Bolivia S.R.L.

BRAZIL

SMC Pneumáticos do Brasil Ltda.

CANADA

SMC Pneumatics (Canada) Ltd.

CHILE

SMC Pneumatics (Chile) S.A.

COLOMBIA

SMC Colombia Sucursal de SMC Chile, S.A.

MEXICO

SMC Corporation (Mexico) S.A. de C.V.

PERU

SMC Corporation Peru S.A.C.

USA

SMC Corporation of America

VENEZUELA

SMC Neumatica Venezuela S.A.

U.S. & Canadian Sales Offices

Austin **Albany Dallas Atlanta** Los Angeles **Birmingham Phoenix Boston Portland** Charlotte San Jose Knoxville **Nashville** CENTRAL **New Jersey** Chicago Rochester Cincinnati Tampa Cleveland CANADA **Detroit** Vancouver **Des Moines Toronto Grand Rapids** Indianapolis Windsor Sales Branches Montreal **Kansas City**



SMC Corporation of America

(800) SMC.SMC1 (762-7621) è-mail: sales@smcusa.com

International inquiries: www.smcworld.com

Regional Distribution Centers

Central warehouse

10100 SMC Blvd., Noblesville, IN 46060



Milwaukee

Minneapolis St. Louis

© 2020 SMC Corporation of America, All Rights Reserved.

All reasonable efforts to ensure the accuracy of the information detailed in this catalog were made at the time of publishing. However, SMC can in no way warrant the information herein contained as specifications are subject to change without notice.

www.smcusa.com